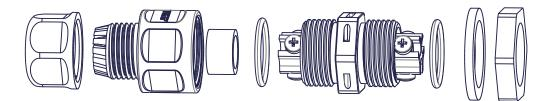
WPP-0302

Important Note:

4)

These instructions are for use of trained electricians only, describing how to mount 3 pole field assembly waterproof connector. You can find technical information at www.ttaf.com.tr or you can call us from 00 902128558220 (10 line).

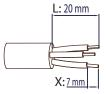
1) Parts of the connector



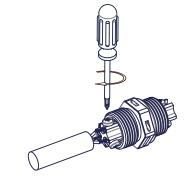
2) Outer sheath strip max L(mm) Insulation strip length X(mm)

3)

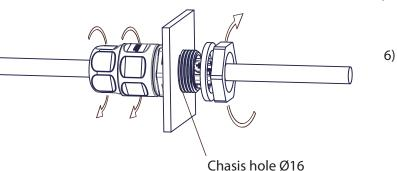
Tightening torgue 0,5Nm Cross-Slotted head screwdriver DIN ISO 8764



Push and turn connector parts

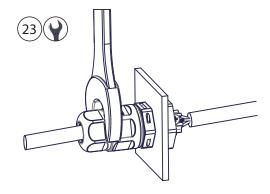


5) Insert connectors to hole of chassis then lock the parts.



Chassis Max Thickness 3,5 mm

Tightening torgue 2-2,5Nm





🖂 info@ttaf.com.tr

www.ttaf.com.tr

FABRİKA

Kavaklı Mahallesi, İstanbul Caddesi, No:21 Kavaklı, Beylikdüzü, İstanbul / TÜRKİYE Tel: +90 212 855 82 20 (10 lines) | Fax: +90 212 855 82 21 CE (I) (C) Discover the potential