3.2x2.4mm SMD CHIP LED LAMP



ATTENTION

OBSERVE PRECAUTIONS FOR HANDLING **ELECTROSTATIC** DISCHARGE SENSITIVE **DEVICES**

Part Number: KPBD-3224LVSURKZGKC

Hyper Red Green

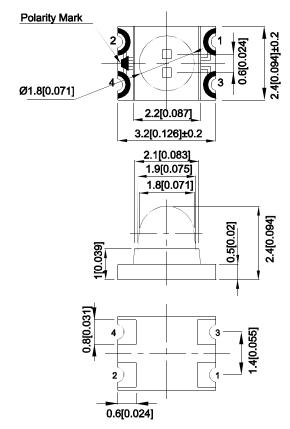
Features

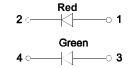
- 3.2x2.4mm SMD LED, 2.4mm thickness.
- Low power consumption.
- Ideal for backlight and indicator.
- Package : 1500pcs / reel.
- Moisture sensitivity level : level 3.
- Low current IF=2mA operating.
- RoHS compliant.

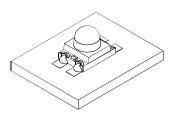
Descriptions

- The Hyper Red source color devices are made with AlGaInP on GaAs substrate Light Emitting Diode.
- The Green source color devices are made with InGaN on Sapphire Light Emitting Diode.
- Electrostatic discharge and power surge could damage
- It is recommended to use a wrist band or antielectrostatic glove when handling the LEDs.
- All devices, equipments and machineries must be electrically grounded.

Package Dimensions







- 1. All dimensions are in millimeters (inches).
- 2. Tolerance is ±0.1(0.004") unless otherwise noted.
- 3. The specifications, characteristics and technical data described in the datasheet are subject to change without prior notice.

 4. The device has a single mounting surface. The device must be mounted according to the specifications.

SPEC NO: DSAO8540 **REV NO: V.1A DATE: JUN/10/2016** PAGE: 1 OF 6 **APPROVED: Wynec CHECKED: Allen Liu** DRAWN: L.T.Zhang ERP: 1203015159

Selection Guide

Part No.	Emitting Color (Material)	Lens Type	lv (mcd) [2] @ 2mA		Viewing Angle [1]
			Min.	Тур.	201/2
KPBD-3224LVSURKZGKC	Hyper Red (AlGaInP)	Water Clear	20	50	20°
			*10	*30	
	Green (InGaN)		120	250	
			*120	*250	

- 1. θ1/2 is the angle from optical centerline where the luminous intensity is 1/2 of the optical peak value.
 2. Luminous intensity / luminous Flux: +/-15%.

 * Luminous intensity value is traceable to CIE127-2007 standards.

Electrical / Optical Characteristics at TA=25°C

Symbol	Parameter	Emitting Color	Min.	Тур.	Max.	Units	Test Conditions	
λpeak	Peak Wavelength	Hyper Red Green		645 515		nm	IF=2mA	
λD [1]	Dominant Wavelength	Hyper Red Green		630 525		nm	IF=2mA	
Δλ1/2	Spectral Line Half-width	Hyper Red Green		28 35		nm	IF=2mA	
С	Capacitance	Hyper Red Green		35 45		pF	VF=0V;f=1MHz	
VF [2]	Forward Voltage	Hyper Red Green	1.5 2.2	1.75 2.65	2.1 3.1	٧	IF=2mA	
lr	Reverse Current	Hyper Red Green			10 50	uA	VR = 5V	

Notes:

- 1. Wavelength: +/-1nm.
- 2. Forward Voltage: +/-0.1V.
- 3. Wavelength value is traceable to CIE127-2007 standards.
- 4. Excess driving current and/or operating temperature higher than recommended conditions may result in severe light degradation or premature failure.

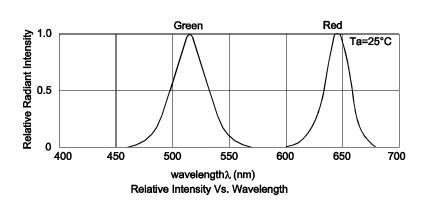
Absolute Maximum Ratings at TA=25°C

Parameter	Hyper Red	Green	Units		
Power dissipation	63	77.5	mW		
DC Forward Current	30	25	mA		
Peak Forward Current [1]	185	150	mA		
Electrostatic Discharge Threshold (HBM)	3000	450	V		
Reverse Voltage	5		V		
Operating Temperature	-40°C To +85°C				
Storage Temperature	-40°C To +85°C				

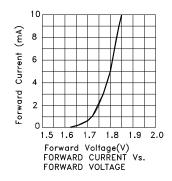
Notes:

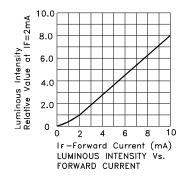
- 1. 1/10 Duty Cycle, 0.1ms Pulse Width.
- 2. Relative humidity levels maintained between 40% and 60% in production area are recommended to avoid the build-up of static electricity Ref JEDEC/JESD625-A and JEDEC/J-STD-033.

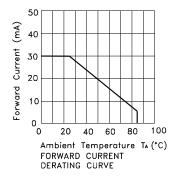
SPEC NO: DSAO8540 **REV NO: V.1A** DATE: JUN/10/2016 PAGE: 2 OF 6 APPROVED: Wynec **CHECKED: Allen Liu** DRAWN: L.T.Zhang ERP: 1203015159

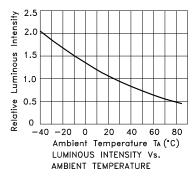


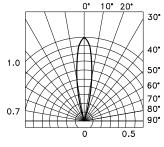
KPBD-3224LVSURKZGKC Hyper Red









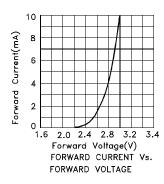


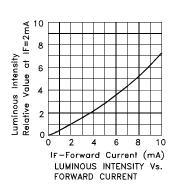
SPATIAL DISTRIBUTION

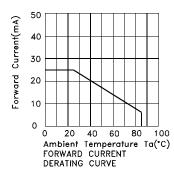
 SPEC NO: DSAO8540
 REV NO: V.1A
 DATE: JUN/10/2016
 PAGE: 3 OF 6

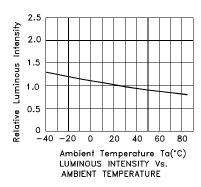
 APPROVED: Wynec
 CHECKED: Allen Liu
 DRAWN: L.T.Zhang
 ERP: 1203015159

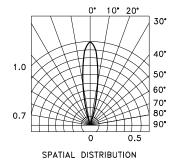
Green











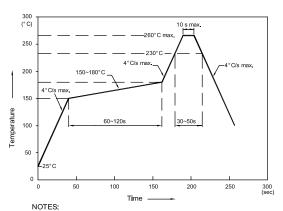
SPEC NO: DSAO8540 APPROVED: Wynec

REV NO: V.1A CHECKED: Allen Liu DATE: JUN/10/2016 DRAWN: L.T.Zhang PAGE: 4 OF 6 ERP: 1203015159

KPBD-3224LVSURKZGKC

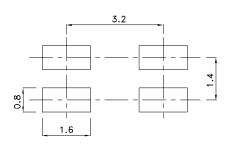
Reflow soldering is recommended and the soldering profile is shown below. Other soldering methods are not recommended as they might cause damage to the product.

Reflow Soldering Profile For Lead-free SMT Process.

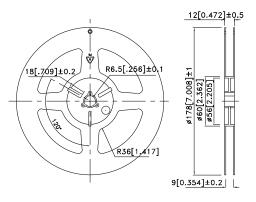


- 1.We recommend the reflow temperature 245°C(+/-5°C).The maximum soldering temperature should be limited to 260°C.
- 2.Don't cause stress to the epoxy resin while it is exposed to high temperature
- to high temperature.
 3.Number of reflow process shall be 2 times or less.

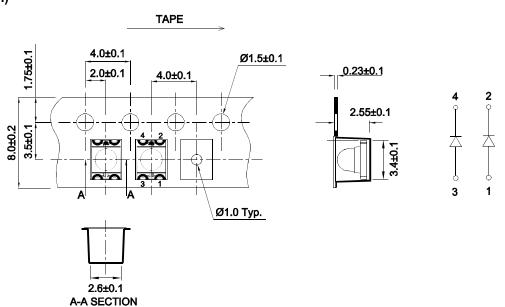
Recommended Soldering Pattern (Units: mm; Tolerance: ± 0.1)



Reel Dimension



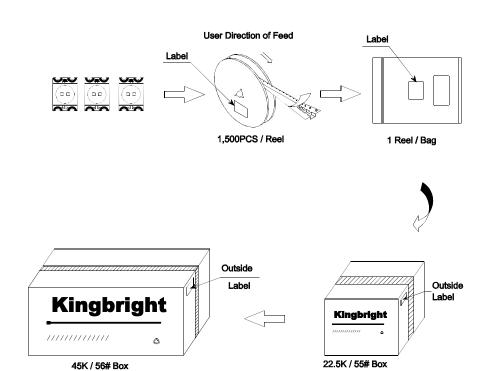
Tape Dimensions (Units: mm)

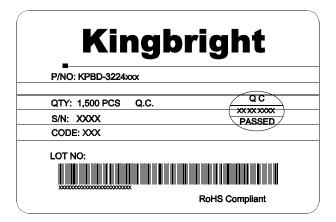


SPEC NO: DSAO8540 APPROVED: Wynec REV NO: V.1A CHECKED: Allen Liu DATE: JUN/10/2016 DRAWN: L.T.Zhang PAGE: 5 OF 6 ERP: 1203015159

PACKING & LABEL SPECIFICATIONS

KPBD-3224LVSURKZGKC





Terms and conditions for the usage of this document

- 1. The information included in this document reflects representative usage scenarios and is intended for technical reference only.
- 2. The part number, type, and specifications mentioned in this document are subject to future change and improvement without notice. Before production usage customer should refer to the latest datasheet for the updated specifications.
- 3. When using the products referenced in this document, please make sure the product is being operated within the environmental and electrical limits specified in the datasheet. If customer usage exceeds the specified limits, Kingbright will not be responsible for any subsequent issues.
- 4. The information in this document applies to typical usage in consumer electronics applications. If customer's application has special reliability requirements or have life-threatening liabilities, such as automotive or medical usage, please consult with Kingbright representative for further assistance.
- 5. The contents and information of this document may not be reproduced or re-transmitted without permission by Kingbright.
- 6. All design applications should refer to Kingbright application notes available at http://www.kingbright.com/application notes

 SPEC NO: DSAO8540
 REV NO: V.1A
 DATE: JUN/10/2016
 PAGE: 6 OF 6

 APPROVED: Wynec
 CHECKED: Allen Liu
 DRAWN: L.T.Zhang
 ERP: 1203015159