Kingbright

T-1 (3mm) SOLID STATE LAMP



ATTENTION OBSERVE PRECAUTIONS FOR HANDLING **FLECTROSTATIC** DISCHARGE SENSITIVE **DEVICES**

PRELIMINARY SPEC

P/N: L-7104PBDL-A

BLUE

Features

- •LOW POWER CONSUMPTION.
- •POPULAR T-1 DIAMETER PACKAGE.
- •GENERAL PURPOSE LEADS
- •RELIABLE AND RUGGED.
- •LONG LIFE SOLID STATE RELIABILITY.
- •AVAILABLE ON TAPE AND REEL.
- •RoHS COMPLIANT.

Description

The Blue source color devices are made with InGaN on SiC Light Emitting Diode.

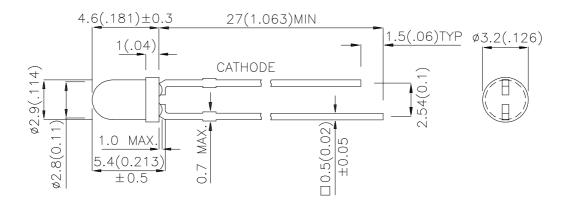
Static electricity and surge damage the LEDS.

It is recommended to use a wrist band or

anti-electrostatic glove when handling the LEDs.

All devices, equipment and machinery must be electrically grounded.

Package Dimensions



Notes:

- 1. All dimensions are in millimeters (inches).
- 2. Tolerance is ±0.25(0.01") unless otherwise noted.

 3. Lead spacing is measured where the leads emerge from the package.

 4. Specifications are subject to change without notice.

SPEC NO: DSAG3320 **REV NO: V.2** DATE: APR/17/2006 PAGE: 1 OF 3 APPROVED: J. Lu **CHECKED: Allen Liu** DRAWN: Z.K.ZHANG

Kingbright

Selection Guide

Part No.	Dice	Lens Type	lv (mcd) [2] @ 20mA		Viewing Angle [1]
			Min.	Тур.	2 θ 1/2
L-7104PBDL-A	BLUE (InGaN)	BLUE DIFFUSED	70	250	30°

 $1.\,\theta1/2$ is the angle from optical centerline where the luminous intensity is 1/2 the optical centerline value. 2.Luminous Intensity / Luminous Flux: +/-15%.

Electrical / Optical Characteristics at TA=25°C

Symbol	Parameter	Device	Тур.	Max.	Units	Test Conditions
λpeak	Peak Wavelength	Blue	468		nm	IF=20mA
λD [1]	Dominant Wavelength	Blue	470		nm	IF=20mA
Δλ1/2	Spectral Line Half-width	Blue	21		nm	IF=20mA
С	Capacitance	Blue	100		pF	VF=0V;f=1MHz
VF [2]	Forward Voltage	Blue	3.3	3.8	V	IF=20mA
lr	Reverse Current	Blue		10	uA	VR = 5V

- 1. Wavelength: +/-1nm. 2. Forward Voltage: +/-0.1V.

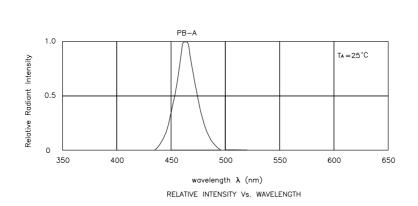
Absolute Maximum Ratings at Ta=25°C

Parameter	Blue	Units
Power dissipation	114	mW
DC Forward Current	30	mA
Peak Forward Current [1]	100	mA
Reverse Voltage	5	V
Operating/Storage Temperature	-40°C To +85°C	
Lead Solder Temperature [2] 260°C For 3 Seconds		
Lead Solder Temperature [3]	260°C For 5 Seconds	

- 1. 1/10 Duty Cycle, 0.1ms Pulse Width.
- 2. 2mm below package base.
- 3. 5mm below package base.

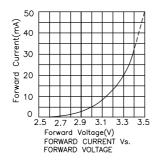
SPEC NO: DSAG3320 **REV NO: V.2** DATE: APR/17/2006 **PAGE: 2 OF 3** APPROVED: J. Lu **CHECKED: Allen Liu** DRAWN: Z.K.ZHANG

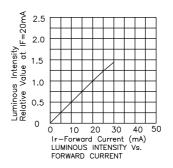
Kingbright

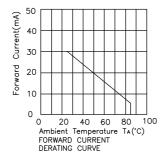


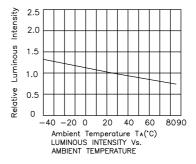
Blue

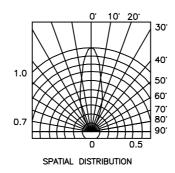
L-7104PBDL-A











SPEC NO: DSAG3320 REV NO: V.2 DATE: APR/17/2006 PAGE: 3 OF 3
APPROVED: J. Lu CHECKED: Allen Liu DRAWN: Z.K.ZHANG