

## T-1 3/4 (5mm) SOLID STATE LAMP

PRELIMINARY SPEC



**ATTENTION** OBSERVE PRECAUTIONS FOR HANDLING **ELECTROSTATIC** DISCHARGE SENSITIVE **DEVICES** 

Part Number: L-53ZGC-G

Green

### **Features**

- Low power consumption.
- Popular T-1 3/4 diameter package.
- General purpose leads.
- Reliable and rugged.
- Long life solid state reliability.
- Available on tape and reel.
- RoHS compliant.

### Description

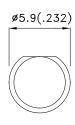
The Green source color devices are made with InGaN Light Emitting Diode.

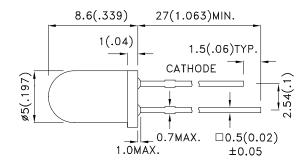
Static electricity and surge damage the LEDS.

It is recommended to use a wrist band or anti-electrostatic glove when handling the LEDs.

All devices, equipment and machinery must be electrically grounded.

## **Package Dimensions**





- 1. All dimensions are in millimeters (inches).
- 2. Tolerance is  $\pm 0.25(0.01")$  unless otherwise noted.
- 3. Lead spacing is measured where the leads emerge from the package.4. Specifications are subject to change without notice.





SPEC NO: DSAJ9895 **REV NO: V.1** DATE: OCT/26/2009 PAGE: 1 OF 4

APPROVED: WYNEC CHECKED: Allen Liu DRAWN: J.Yu

## Kingbright

### **Selection Guide**

Part No.	Dice	Lens Type	lv (mcd) [2] @ 20mA		Viewing Angle [1]
		,,	Min.	Тур.	201/2
L-53ZGC-G	Green (InGaN)	WATER CLEAR	5700	11000	30°

- 1. θ1/2 is the angle from optical centerline where the luminous intensity is 1/2 of the optical peak value. 2. Luminous intensity/ luminous Flux: +/-15%.

## Electrical / Optical Characteristics at TA=25°C

Symbol	Parameter	Device	Тур.	Max.	Units	Test Conditions
λpeak	Peak Wavelength	Green	520		nm	IF=20mA
λD [1]	Dominant Wavelength	Green	525		nm	IF=20mA
Δλ1/2	Spectral Line Half-width	Green	35		nm	IF=20mA
С	Capacitance	Green	100		pF	VF=0V;f=1MHz
VF [2]	Forward Voltage	Green	3.2	4	V	IF=20mA
lR	Reverse Current	Green		10	uA	V <sub>R</sub> = 5V

- 1.Wavelength: +/-1nm.
- 2. Forward Voltage: +/-0.1V.

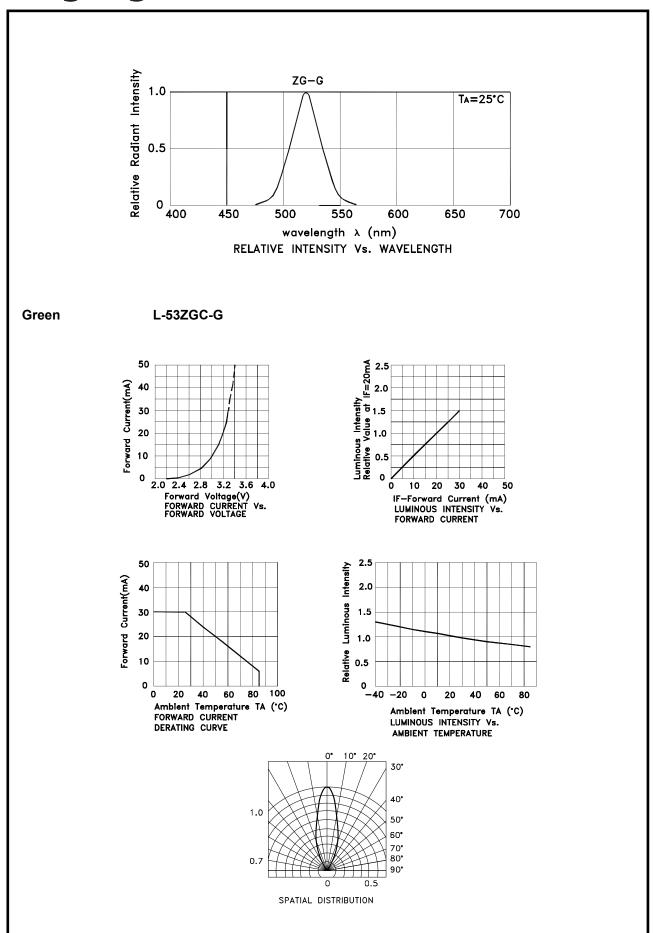
## Absolute Maximum Ratings at TA=25°C

Parameter	Green	Units	
Power dissipation	120	mW	
DC Forward Current	30	mA	
Peak Forward Current [1]	100	mA	
Reverse Voltage	5	V	
Operating/Storage Temperature	-40°C To +85°C		
Lead Solder Temperature [2]	260°C For 3 Seconds		
Lead Solder Temperature [3]	260°C For 5 Seconds		

- 1. 1/10 Duty Cycle, 0.1ms Pulse Width.
  2. 2mm below package base.
  3. 5mm below package base.

SPEC NO: DSAJ9895 **REV NO: V.1** DATE: OCT/26/2009 PAGE: 2 OF 4 APPROVED: WYNEC **CHECKED: Allen Liu** DRAWN: J.Yu

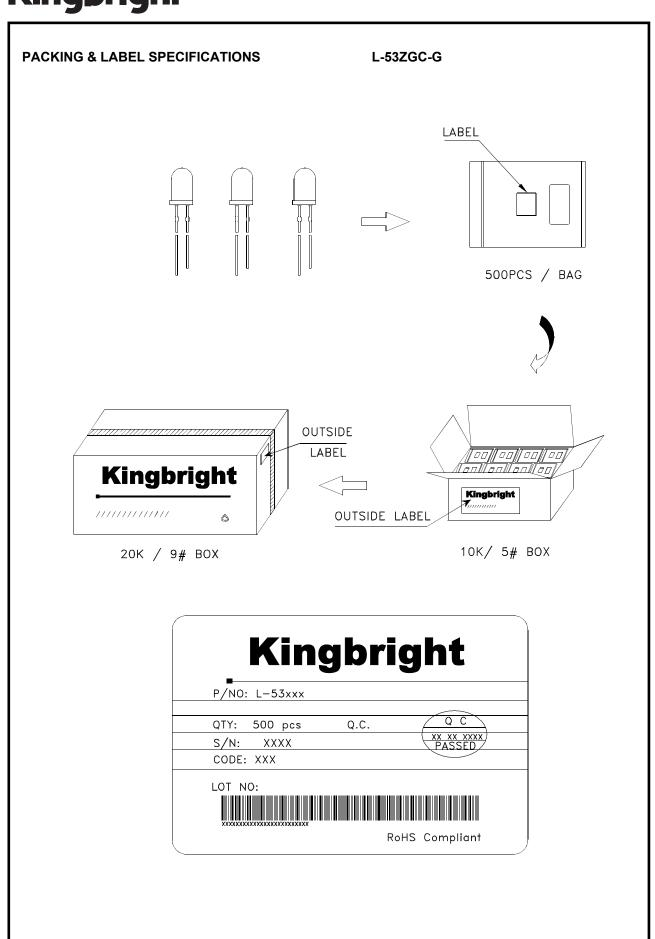
# **Kingbright**



SPEC NO: DSAJ9895 REV NO: V.1 DATE: OCT/26/2009 PAGE: 3 OF 4

APPROVED: WYNEC CHECKED: Allen Liu DRAWN: J.Yu

# **Kingbright**



SPEC NO: DSAJ9895 APPROVED: WYNEC REV NO: V.1 CHECKED: Allen Liu DATE: OCT/26/2009 DRAWN: J.Yu PAGE: 4 OF 4