## 4.8mm RIGHT ANGLE LED INDICATOR

L-73CB/1YDA

YELLOW

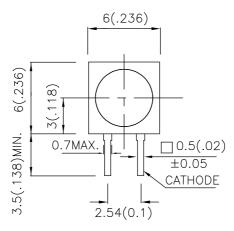
### **Features**

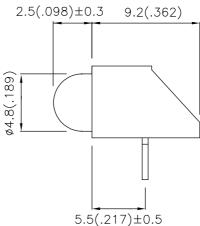
- •PRE-TRIMMED LEADS FOR PC MOUNTING.
- ●I.C. COMPATIBLE.
- •BLACK CASE ENHANCES CONTRAST RATIO.
- •WIDE VIEWING ANGLE.
- •HIGH RELIABILITY-LIFE MEASURED IN YEARS.
- ●UL RATING: 94V-0.
- ●HOUSING MATERIAL: TYPE 66 NYLON.

## **Description**

The Yellow source color devices are made with Gallium Arsenide Phosphide on Gallium Phosphide Yellow Light Emitting Diode.

# **Package Dimensions**





### Notes:

- 1. All dimensions are in millimeters (inches). 2. Tolerance is  $\pm 0.25 (0.01")$  unless otherwise noted.
- Lead spacing is measured where the leads emerge from the package.
   Specifications are subject to change without notice.

SPEC NO: DSAB6060 **REV NO: V.3** DATE: JUN/10/2005 PAGE: 1 OF 3 APPROVED: J. Lu CHECKED: Allen Liu DRAWN: B.H.LI

# **Kingbright**

## **Selection Guide**

Part No.	Dice	Lens Type	lv (mcd) @ 10mA		Viewing Angle
		,,	Min.	Тур.	2 θ 1/2
L-73CB/1YDA	YELLOW (GaAsP/GaP)	YELLOW DIFFUSED	5	20	60°

### Note:

# Electrical / Optical Characteristics at Ta=25°C

Symbol	Parameter	Device	Тур.	Max.	Units	Test Conditions
λpeak	Peak Wavelength	Yellow	590		nm	IF=20mA
λD	Dominant Wavelength	Yellow	588		nm	IF=20mA
Δλ1/2	Spectral Line Half-width	Yellow	35		nm	IF=20mA
С	Capacitance	Yellow	20		pF	VF=0V;f=1MHz
VF	Forward Voltage	Yellow	2.1	2.5	V	IF=20mA
lR	Reverse Current	Yellow		10	uA	VR= 5V

# Absolute Maximum Ratings at Ta=25°C

Parameter	Yellow		
Power dissipation	105	mW	
DC Forward Current	30	mA	
Peak Forward Current [1]	140	mA	
Reverse Voltage	5	V	
Operating / Storage Temperature	-40°C To +85°C		
Lead Solder Temperature [2] 260°C For 3 Seconds			
Lead Solder Temperature [3] 260°C For 5 Seconds			

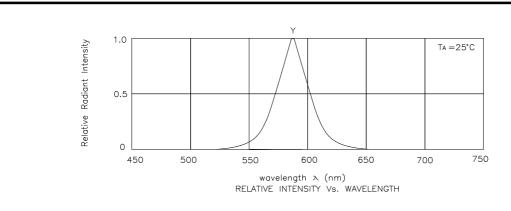
### Notes:

- 1. 1/10 Duty Cycle, 0.1ms Pulse Width.
- 2. 2mm below package base.
- 3. 5mm below package base.

SPEC NO: DSAB6060 REV NO: V.3 DATE: JUN/10/2005 PAGE: 2 OF 3
APPROVED: J. Lu CHECKED: Allen Liu DRAWN: B.H.LI

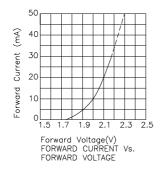
 $<sup>1.\,\</sup>theta 1/2$  is the angle from optical centerline where the luminous intensity is 1/2 the optical centerline value.

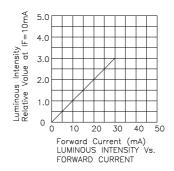
# Kingbright

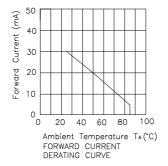


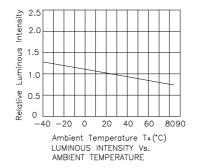
## Yellow

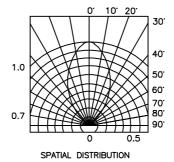
# L-73CB/1YDA











### Remarks

If special sorting is required (e.g. binning based on forward voltage, luminous intensity or wavelength), the typical accuracy of the sorting process is as follows:

- 1. Wavelength: +/-1nm
- 2. Luminous Intensity: +/-15%
- 3. Forward Voltage: +/-0.1V

Note: Accuracy may depend on the sorting parameters.

SPEC NO: DSAB6060 REV NO: V.3 DATE: JUN/10/2005 PAGE: 3 OF 3
APPROVED: J. Lu CHECKED: Allen Liu DRAWN: B.H.LI