

T-1 (3mm) BI-LEVEL LED INDICATOR

Part Number: L-934MD/1I1YD

High Efficiency Red Yellow

Features

- •PRE-TRIMMED LEADS FOR PC MOUNTING.
- ●I .C. COMPATIBLE.
- •BLACK CASE ENHANCES CONTRAST RATIO.
- •WIDE VIEWING ANGLE.
- •HIGH RELIABILITY LIFE MEASURED IN YEARS.
- ●UL RATING: 94V-0.
- ●HOUSING MATERIAL: TYPE 66 NYLON.
- ●RoHS COMPLIANT.

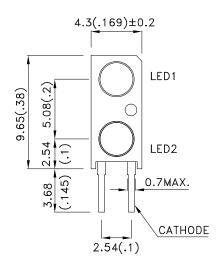
Description

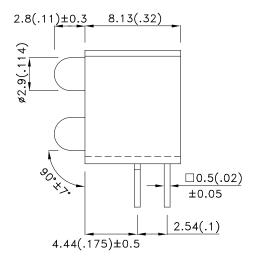
The High Efficiency Red source color devices are made with Gallium Arsenide Phosphide on Gallium Phosphide Orange Light Emitting Diode.

The Yellow source color devices are made with Gallium Arsenide Phosphide on Gallium Phosphide Yellow Light Emitting Diode.

Package Dimensions

LED1: L-934ID(RED) LED2: L-934YD(YELLOW)





- 1. All dimensions are in millimeters (inches).
- 2. Tolerance is $\pm 0.25(0.01")$ unless otherwise noted.
- Lead spacing is measured where the leads emerge from the package.
 Specifications are subject to change without notice.





SPEC NO: DSAG1238 **REV NO: V.2** DATE: MAR/05/2008 PAGE: 1 OF 4

DRAWN: Y.F.Lu

APPROVED: WYNEC CHECKED: Allen Liu

Kingbright

Selection Guide

Part No.	Dice	Lens Type	lv (mcd) [2] @ 10mA		Viewing Angle [1]
			Min.	Тур.	201/2
L-934MD/1I1YD	High Efficiency Red (GaAsP/GaP)	RED DIFFUSED	8	20	60°
L-904(VID/ 111 I'D	Yellow (GaAsP/GaP)	YELLOW DIFFUSED	5	15	60°

- 1. θ 1/2 is the angle from optical centerline where the luminous intensity is 1/2 the optical centerline value. 2. Luminous intensity/ luminous Flux: +/-15%.

Electrical / Optical Characteristics at TA=25°C

Symbol	Parameter	Device	Тур.	Max.	Units	Test Conditions
λpeak	Peak Wavelength	High Efficiency Red Yellow	627 590		nm	IF=20mA
λD [1]	Dominant Wavelength	High Efficiency Red Yellow	625 588		nm	IF=20mA
Δλ1/2	Spectral Line Half-width	High Efficiency Red Yellow	45 35		nm	IF=20mA
С	Capacitance	High Efficiency Red Yellow	15 20		pF	VF=0V;f=1MHz
VF [2]	Forward Voltage	High Efficiency Red Yellow	2 2.1	2.5 2.5	V	IF=20mA
lR	Reverse Current	High Efficiency Red Yellow		10 10	uA	VR = 5V

- 1.Wavelength: +/-1nm. 2. Forward Voltage: +/-0.1V.

Absolute Maximum Ratings at TA=25°C

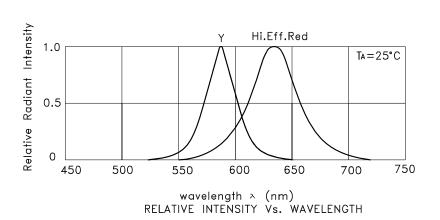
Parameter	High Efficiency Red	Yellow	Units		
Power dissipation	75	75	mW		
DC Forward Current	30	30	mA		
Peak Forward Current [1]	160	140	mA		
Reverse Voltage	,	V			
Operating / Storage Temperature	-40°C To +85°C				
Lead Solder Temperature [2]	260°C For 3 Seconds				
Lead Solder Temperature [3]	260°C For 5 Seconds				

Notes:

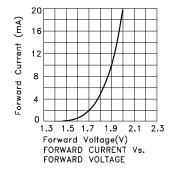
- 1. 1/10 Duty Cycle, 0.1ms Pulse Width.
 2. 2mm below package base.
 3. 5mm below package base.

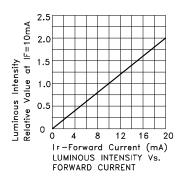
SPEC NO: DSAG1238 **REV NO: V.2** DATE: MAR/05/2008 PAGE: 2 OF 4 APPROVED: WYNEC **CHECKED: Allen Liu** DRAWN: Y.F.Lu

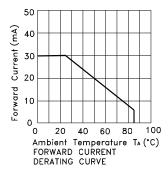
Kingbright



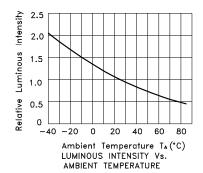
L-934MD/1I1YD High Efficiency Red

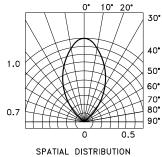






CHECKED: Allen Liu





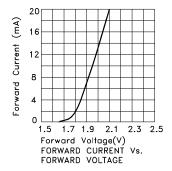
SPEC NO: DSAG1238 REV NO: V.2 DATE: MAR/05/2008 PAGE: 3 OF 4

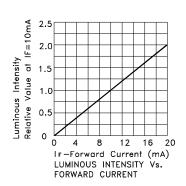
DRAWN: Y.F.Lu

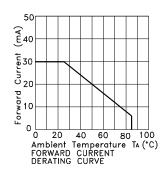
APPROVED: WYNEC

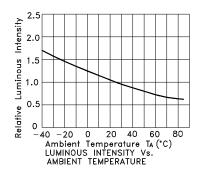
Kingbright

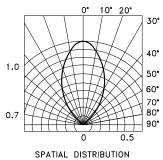
Yellow











SPEC NO: DSAG1238 REV NO: V.2 DATE: MAR/05/2008 PAGE: 4 OF 4

DRAWN: Y.F.Lu

CHECKED: Allen Liu

APPROVED: WYNEC